

### CRYPTO WEEKLY OUTLOOK

May 21, 2023

TOP50'sTOP10 (LTCUSD, XRPUSD, UNIUSD, ALGOUSD, EOSUSD, XTZUSD, ATOMUSD, BNBUSD, MATICUSD, ETHUSD)

#### LITECOIN (LTCUSD) Weekly



Darren Chu, CFA Founder Tradable Patterns



Join the world's largest asset manager and 2 of the world's 5 largest (and 5 of the 10 largest) hedge funds by AUM as daily readers of Tradable Patterns' technical analysis. As seen on Bloomberg, Refinitiv, Factset, Interactive Brokers, readers include global top 10 investment banks. If you represent an institutional investor or potential distribution partner, write to info@tradablepatterns.com to request Bloomberg, Refinitiv and Factset readership reports.



# **Bloomberg**

REFINITIV -



FINANCIAL TIMES

ALPHAVILLE

### RIPPLE (XRPUSD) Weekly



# Lice

♠ Interactive Brokers

# barchart amazon

















#### **UNISWAP (UNIUSD) Weekly**



#### **ALGORAND (ALGOUSD) Weekly**



#### **EOS (EOSUSD) Weekly**



Click here to read the full Premium Report, which includes Technical Analysis for 5 other coins (TEZOS, COSMOS, BINANCE COIN, POLYGON, ETHEREUM) from the top 50 in market cap that are most interesting for the coming week from a TA standpoint, and inspired by long term bullish fundamentals.

Join <u>Bambu</u> and I for our <u>conversation</u> on where crypto stands given the tumultuous 2022, covering on a wide range of topics from stablecoins, DeFi to whether the bear has ended post-FTX.



+ Follow

WealthTech Unwrapped is back with another video episode!

This week, Ned speaks with Darren Chu, about the world of Cryptocurrency and BlockChain. They discuss the practical side the technology and what the future holds for an industry that has been ugh many ups and downs.

Catch the full video episode on YouTube today, or visit our usual podcast pages to listen in. Links in comments.


Host: Ned Phillips

#### #technology #video #cryptocurrency #blockchain #podcast #future



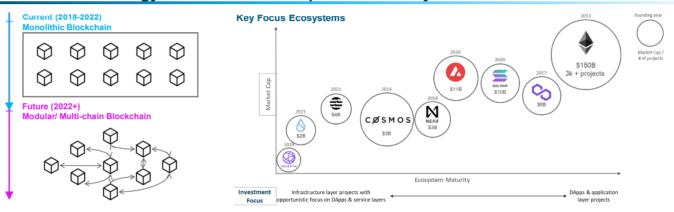
Write to <a href="info@tradablepatterns.com">info@tradablepatterns.com</a> to learn about how Institutional/Accredited Investors can gain access to:

1) Top 0.1% of 30k+ tech startups that apply to Y Combinator (#1 accelerator) each yr, via Singapore-regulated PE firm that mimics VC founded by Y Combinator alumni w/ 8x fund markup in 20 months



2) Hong Kong-regulated Web3 VC (co-founders managed USD 7B in prior careers, and have raised USD 25M of USD 50M target before 1<sup>st</sup> deployment)

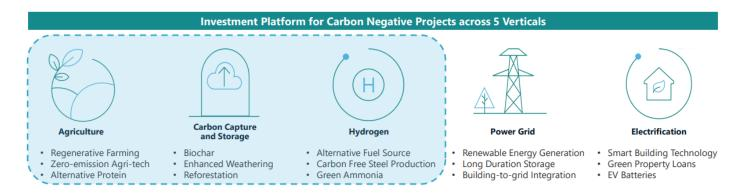
#### Investment Strategy - Mainstream Adoption Driven by Modular & Multi-chains



#### Ecosystem & Edge - Sourcing within Web2 & Web3, empowering BUILDers



### 3) Singapore-regulated fund providing exposure to global agritech/ESG opportunities



#### Deal Pipeline (I)

Visibility on executing pre-identified pipeline of diversified opportunities, ensuring minimum time until capital deployment



4) High growth Seed to Series AA stage equity, debt, convertible debt, SAFE, SAFT, token opportunities within tech (mostly fintech, social commerce, SAAS, deep tech-related)



Darren Chu, CFA Founder Tradable Patterns

**TODAY'S TOP 3 TRADES** 

Jan 19, 2022

# METALS/ENERGY (NATURAL GAS, SILVER) + TODAY'S TOP TRADE (VIX) Natural Gas (NG)

Natural Gas (NG) is trying to bounce off uptrend support (on the 4hr chart) in today's Asia morning, making progress in recovering after Thursday's strong profittaking. Significantly, NG is extending Friday's rebound from just above the psychologically key 4 whole figure level, with the catalyst for testing triangle resistance (on the daily chart) coming as early as Thursday's highly anticipated weekly storage data. With NG comfortably above the 50% Fib retrace of the entire June 2020 to October 2021 rally (seen on tradingview.com on a monthly chart), NG appears unlikely to retest the December low the balance of January. Congratulations to Premium Members who benefited from the opportunities highlighted Jan 27th and April 14th. The weekly, daily and 4hr RSI, Stochastics and MACD are bottomish, rallying or consolidating recent gains. I am looking to enter long in the green zone (of the daily chart), targeting the red zone for Tuesday. The amber/yellow zone is where I might place a stop if I was a swing trader (although in my personal account with which I seldom hold overnight I sometimes set my stops tighter).

Join the world's largest asset manager and 2 of the world's 5 largest (and 5 of the 10 largest) hedge funds by AUM as daily readers of Tradable Patterns' technical analysis. As seen on Bloomberg. Refinitiv, Factset, Interactive Brokers, readers include global top 10 investment banks. If you represent an institutional investor or potential distribution partner, write to info@tradablepatterns.com to request Bloomberg, Refinitiv and Factset readership reports.



Today's Top 3 Trades offers technical analysis on a subset of 3 CME/ICE commodity/index futures or spot FX markets (with coverage for 2 markets from a designated asset class(es) for each weekday as seen in the Watchlist), plus the top trade idea for the day from any asset class. All 3 markets covered are selected based on their likelihood to exhibit trend reversal or continuation during the week that begins on the day of coverage, based on technical analysis and news flow. For instance, Monday coverage is on 2 Agris (and potentially 1 Index), while Tuesdays are devoted to 2 Indices (and potentially 1 Soft).



Darren Chu, CFA



Founder Tradable Patterns

## COFFEE DAILY

Jan 2, 2022

#### ROBUSTA COFFEE (RC)

Robusta Coffee (RC) edged lower Friday, closing 2021 just below the fresh year high. Significantly, with the new year beginning, odds are high after last year's strong bull market for RC to at least see a healthy correction. RC is bumping up against upchannel resistance (on the weekly chart), with some hesitation late last week as seen by the 2 consecutive daily Dojis. Any test of the psychologically key 2500 whole figure level will likely have to wait until at least February. The weekly and daily RSI, Stochastics and MACD are rallying or consolidating recent gains. I am looking at entering long in the green zone of the daily chart (in the ~2270-2330 range), targeting the red zone (of the daily chart in the ~2400-2450 range) for Friday. The amber/yellow zone (in the ~2190-2240 range) is where I might place a stop if I was a swing trader (although in my personal account with which I seldom hold overnight I sometimes set my stops tighter).

Join the world's largest asset manager and 2 of the world's 5 largest (and 5 of the 10 largest) hedge funds by AUM as daily readers of Tradable Patterns' technical analysis. As seen on Bloomberg, Refinitiv, Factset, Interactive Brokers, readers include global top 10 investment banks. If you represent an institutional investor or potential distribution partner, write to info@tradablepatterns.com to request Bloomberg, Refinitiv and Factset

Weekly/Daily/4hr readership reports. 900 00 CH 200 CHS: 20175 Para and Parate Habitation 350.00 2200.00 2100.00 2275.00 2250.00 2225.00 2200.00 2175.00 1400.00 Closed 2021 near fresh 2021 high **Bloomberg** I man Augus - ---REFINITIV -Wkly Stoch still sloping up **FACTSET** FINANCIAL TIMES ALPHAVILLE 2250.00 2360.00 2150.00 Consolidating near upchannel resistance 2320.00 Dly RSI/Stoch tiring barchart

Get your coffee today? You can now enjoy your brew with Coffee Daily - Tradable Patterns' Arabica and Robusta Coffee Futures technical analysis newsletter, published Monday to Friday before the London open. Write to info@tradablepatterns.com for pricing details and sample reports.

For less experienced traders, tutorials and workshops are offered online and throughout Southeast Asia.

Tradable Patterns content does not constitute an advisory and does not make recommendations, but can supplement your own analysis. Please do your own due diligence ahead of any trades.