

# **TODAY'S TOP 3 TRADES**

#### May 9, 2023 INDICES (S&P500, Nasdaq100) + TODAY'S TOP TRADE (Natural Gas) S&P500 (ES)

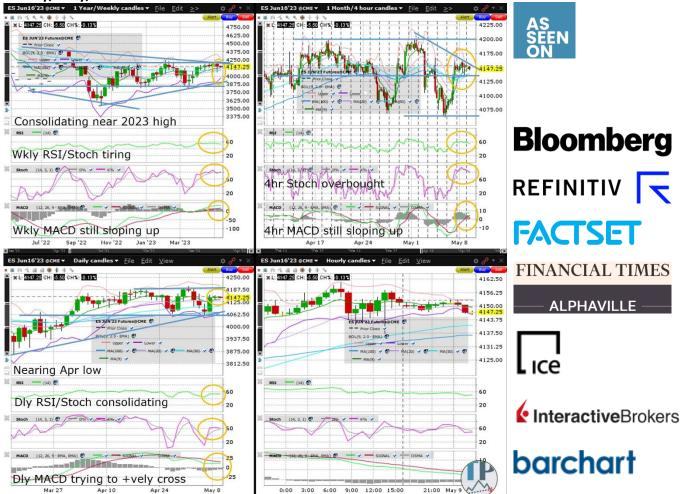
The S&P500 (ES) is consolidating for a second straight day after Friday's bounce to near the 2023 high, hovering just under the 50% Fib retrace of the slide from the January 2022 high to October 2022 low (as can be seen more easily on a weekly chart on tradingview.com). Any break this week above the April high will suggest an extension of the bounce off the October low to a fresh 2023 high. For bears to get excited, they'll want to first see a weekly close below the psychologically key 4k whole figure level, which if successful would dramatically increase odds for a test of the 2023 low in the week after. A further short squeeze may arrive as early as Wednesday with the US CPI, Thursday after the US PPI and unemployment claims and Friday following the US preliminary UoM consumer sentiment. Congratulations to paying subscribers who benefited from the Oct 18, 2022 analysis highlighting the early stages of a month plus Dead Cat Bounce, or from the February 18, 2020 analysis one day before the record high in the ES, warning of the pending slide in the S&P500. The weekly and daily RSI, Stochastics and MACD are bottomish, rallying or consolidating recent gains. I am going to stay on the sidelines for now but will keep an eye out for a short opportunity on any daily close below the 4k level. Click here for analysis on NASDAQ100, NATURAL GAS

#### Darren Chu, CFA Founder Tradable Patterns



Join the world's largest asset manager and 2 of the world's 5 largest (and 5 of the 10 largest) hedge funds by AUM as daily readers of **Tradable Patterns' technical** analysis. As seen on Bloomberg, Refinitiv, Factset, Interactive Brokers, readers include global top 10 investment banks. If you represent an institutional investor or potential distribution partner, write to info@tradablepatterns.com to request Bloomberg, **Refinitiv and Factset** readership reports.

#### Weekly/Daily/4hr



Join <u>Bambu</u> and I for our <u>conversation</u> on where crypto stands given the tumultuous 2022, covering on a wide range of topics from stablecoins, DeFi to whether the bear has ended post-FTX.



Bambu B2B Robo Advisor 4,652 followers 3d • 🔊 + Follow

WealthTech Unwrapped is back with another video episode!

This week, Ned speaks with **Darren Chu**, about the world of Cryptocurrency and BlockChain. They discuss the practical side of the technology and what the futur holds for an industry that has been through many ups and downs.

Catch the full video episode on YouTube today, or visit our usual podcast pages listen in. Links in comments.

## Host: Ned Phillips

### #technology #video #cryptocurrency #blockchain #podcast #future



C Vou and 14 others

1 comment • 2 repc

Reactions



Write to <u>info@tradablepatterns.com</u> to learn about how Institutional/Accredited Investors can gain access to:





GLOBE AND MAIL\*


\varTheta ZeroHedge



Liquid YouTube

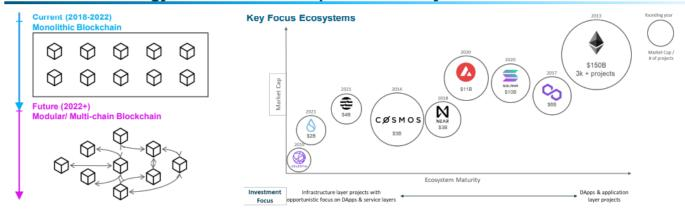
SFA SINGAPORE FINTECH ASSOCIATION

1) Top 0.1% of 30k+ tech startups that apply to Y Combinator (#1 accelerator) each yr, via Singapore-regulated PE firm that mimics VC founded by Y Combinator alumni w/ 8x fund markup in 20 months



2) Hong Kong-regulated Web3 VC (co-founders managed USD 7B in prior careers, and have raised USD 25M of USD 50M target before 1<sup>st</sup> deployment)

## Investment Strategy – Mainstream Adoption Driven by Modular & Multi-chains



## Ecosystem & Edge - Sourcing within Web2 & Web3, empowering BUILDers



- 3) Deeply discounted listed tokens
- 4) High growth Seed to Series AA stage equity, debt, convertible debt, SAFE, SAFT, token opportunities within tech (mostly fintech, social commerce, SAAS, deep tech-related)



# **CRYPTO WEEKLY OUTLOOK**

Feb 13, 2022

# TOP50'S TOP10 (BTCUSD, XTZUSD, XRPUSD, ETHUSD, FTTUSD, CROUSD, SANDUSD, MANAUSD, AVAXUSD, TRXUSD)

# **BITCOIN (BTCUSD) Daily**



Darren Chu, CFA Founder Tradable Patterns



Join the world's largest asset manager and 2 of the world's 5 largest (and 5 of the 10 largest) hedge funds by AUM as daily readers of Tradable Patterns' technical analysis. As seen on Bloomberg, Refinitiv, Factset, Interactive Brokers, readers include global top 10 investment banks. If you represent an institutional investor or potential distribution partner, write to info@tradablepatterns.com to request Bloomberg, **Refinitiv and Factset** readership reports.





Crypto Weekly Outlook offers technical Analysis for 10 coins from the top 50 in market cap that are most interesting for the coming week from a TA standpoint.

Sample with Fundamental analysis on ETHUSD, BTCUSD and on the industry from Nov 28, 2021 right before a deepening in the crypto market correction.



# **CRYPTO WEEKLY OUTLOOK**

ETHEREUM + INDUSTRY FUNDAMENTALS + BITCOIN + RIPPLE

# ETHEREUM (ETHUSD)

Nov 28, 2021

Ethereum (ETHUSD) is deepening in its correction, and appears poised to slide further this week. Significantly, ETHUSD is at high risk of exceeding the September pullback in magnitude, following in Bitcoin (BTCUSD)'s footsteps. The current 2 week downturn is testing the psychologically key 4k whole figure level, and appears to be gravitating towards an uptrend support line (on the weekly chart) connecting the July and September lows. Odds are elevated for a test of the 50% Fib retrace of the July to October rally sometime in December. ETHUSD's correlation to BTCUSD (on a weekly chart) is at 0.95, near the upper end of its 5 year range. <u>Congratulations to readers alerted August 1st of the completion of the major June-July bottom</u>, and to those who heeded <u>the warning May 16th of the major top forming</u>. The weekly RSI, Stochastics and MACD are tiring, weighing on the attempting to bottom daily RSI and Stochastics. I am likely going to remain flat this week but would consider going long in the 3000-3300 range, targeting a 3000-4000 range for December.

Darren Chu, CFA Founder Tradable Patterns



Join the world's largest asset manager and 2 of the world's 5 largest (and 5 of the 10 largest) hedge funds by AUM as daily readers of Tradable Patterns' technical analysis. As seen on Bloomberg, Refinitiv, Factset, Interactive Brokers, readers include global top 10 investment banks. If you represent an institutional investor or potential distribution partner, write to info@tradablepatterns.com to request Bloomberg, **Refinitiv and Factset** readership reports.



#### Weekly (Liquid)





# **COFFEE DAILY**

# Jan 2, 2022

#### **ROBUSTA COFFEE (RC)**

Robusta Coffee (RC) edged lower Friday, closing 2021 just below the fresh year high. Significantly, with the new year beginning, odds are high after last year's strong bull market for RC to at least see a healthy correction. RC is bumping up against upchannel resistance (on the weekly chart), with some hesitation late last week as seen by the 2 consecutive daily Dojis. Any test of the psychologically key 2500 whole figure level will likely have to wait until at least February. The weekly and daily RSI, Stochastics and MACD are rallying or consolidating recent gains. I am looking at entering long in the green zone of the daily chart (in the ~2270-2330 range), targeting the red zone (of the daily chart in the ~2400-2450 range) for Friday. The amber/yellow zone (in the ~2190-2240 range) is where I might place a stop if I was a swing trader (although in my personal account with which I seldom hold overnight I sometimes set my stops tighter).

#### Weekly/Daily/4hr



Get your coffee today? You can now enjoy your brew with Coffee Daily - Tradable Patterns' Arabica and Robusta Coffee Futures technical analysis newsletter, published Monday to Friday before the London open. Write to info@tradablepatterns.com for pricing details and sample reports.

## Darren Chu, CFA Founder Tradable Patterns



Join the world's largest asset manager and 2 of the world's 5 largest (and 5 of the 10 largest) hedge funds by AUM as daily readers of Tradable Patterns' technical analysis. As seen on Bloomberg, Refinitiv, Factset, Interactive Brokers, readers include global top 10 investment banks. If you represent an institutional investor or potential distribution partner, write to info@tradablepatterns.com to request Bloomberg,

# For less experienced traders, tutorials and workshops are offered online and throughout Southeast Asia.

Tradable Patterns content does not constitute an advisory and does not make recommendations, but can supplement your own analysis. Please do your own due diligence ahead of any trades.