

Darren Chu, CFA Founder Tradable Patterns

# P

TODAY'S TOP 3 TRADES

April 19, 2023

# METALS/ENERGY (NATURAL GAS, WTI CRUDE) + TODAY'S TOP TRADE (USDJPY) NATURAL GAS (NG)

Natural Gas (NG) is consolidating after decisively reclaiming the psychologically key 2 whole figure level after briefly falling beneath it last week. With NG having successfully bounced yesterday off just above downchannel resistance (on the 4hr chart), NG is gaining momentum on its rebound off last week's 2023 low and downchannel support (on the weekly chart). Further short covering may arrive as early as Thursday following the highly anticipated weekly storage. Before bulls get excited, NG will need to reclaim the March high, which is unlikely before May. Congratulations to Premium Members who benefited from the opportunities highlighted Jan 19, 2022, Jan 27, 2021 and April 14, 2021. The weekly and daily RSI, Stochastics and MACD are bottomish, rallying or consolidating recent gains. I am looking to enter long in the green zone (of the daily chart), targeting the red zone for Tuesday. The amber/yellow zone is where I might place a stop if I was a swing trader (although in my personal account with which I seldom hold overnight I sometimes set my stops tighter). Click here for analysis on WTI CRUDE, USDJPY

Join the world's largest asset manager and 2 of the world's 5 largest (and 5 of the 10 largest) hedge funds by AUM as daily readers of Tradable Patterns' technical analysis. As seen on Bloomberg, Refinitiv, Factset, Interactive Brokers, readers include global top 10 investment banks. If you represent an institutional investor or potential distribution partner, write to info@tradablepatterns.com to request Bloomberg, Refinitiv and Factset







readership reports.

# **Bloomberg**

REFINITIV |



FINANCIAL TIMES

**ALPHAVILLE** -





Join Bambu and I for our conversation on where crypto stands given the tumultuous 2022, covering on a wide range of topics from stablecoins, DeFi to whether the bear has ended post-FTX.





+ Follow







This week, Ned speaks with Darren Chu, about the world of Cryptocurrency and BlockChain. They discuss the practical side of the technology and what the futur holds for an industry that has been through many ups and downs.



Catch the full video episode on YouTube today, or visit our usual podcast pages Bloomberg listen in. Links in comments.



Host: Ned Phillips













Ca You and 14 others

1 comment · 2 repo

#### Reactions

















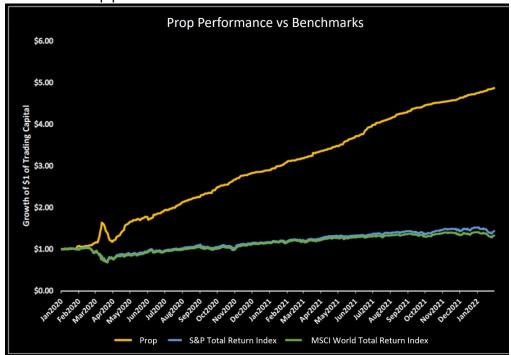


Write to info@tradablepatterns.com to learn about how Institutional/Accredited Investors can gain access to:

# 1) Futures/FX/ETF Arbitraging, Marketmaking Hedge Fund


- a. Team's ex-Goldman Sachs, DRW, Jump, Standard Chartered
- b. Singapore-regulated

- c. Opportunity via equity, 12% unsecured note or VCC (principal protection + 5% coupon + 10% of trading returns)
- d. Prop performance since Jan 2020:



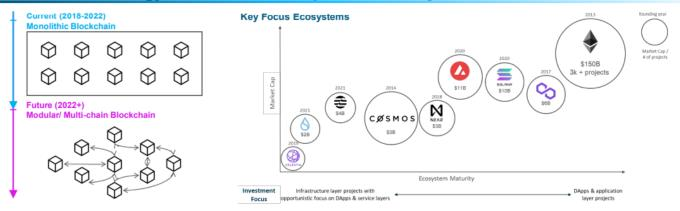
Risk & Return Metrics								
Net Trading Revenue (annu.)	\$10 million							
Capital Base	\$5.6 million							
Net Return (annu.)	180.0%+							
Sharpe Ratio	7.5+							
Best Month (Apr '20)	+\$2.5 million							
Worst Month (Mar '20)	+\$230,000							
% Positive Days	93%							
*Since January 2020								
Strategy Breakdown								
ETF/Index Arbitrage								
Currency Arbitrage								
Single Stock Futures Arbitrage	e							
Market Making/Liquidity Prov	vision							
Asset Classes								
ETFs, Equities, Futures								
Foreign Exchange, Cryptocurrencies								

2) Top 0.1% of 30k+ tech startups that apply to Y Combinator (#1 accelerator) each yr, via Singapore-regulated PE firm that mimics VC founded by Y Combinator alumni w/ 8x fund markup in 20 months



3) Hong Kong-regulated Web3 VC (co-founders managed USD 7B in prior careers, and have raised USD 25M of USD 50M target before 1<sup>st</sup> deployment)

#### Investment Strategy - Mainstream Adoption Driven by Modular & Multi-chains



#### Ecosystem & Edge - Sourcing within Web2 & Web3, empowering BUILDers



#### 4) Singapore-Regulated Mean Reversion, Stat Arb, Momentum/TA-Based Hedge Fund

YEAR	Jan	Feb	Mar	Apr	May	Jun	Jul	Aug	Sep	Oct	Nov	Dec
2022	1.33%	0.03%	1.62%	-1.57%	0.01%	1.36%	-1.28%	1.07%	1.28%	5.18%	5.81%	2.63%



#### 5) Deeply discounted listed tokens

6) High growth Seed to Series AA stage equity, debt, convertible debt, SAFE, SAFT, token opportunities within tech (mostly fintech, social commerce, SAAS, deep tech-related)



# **CRYPTO WEEKLY OUTLOOK**

Feb 13, 2022

TOP50's TOP10 (BTCUSD, XTZUSD, XRPUSD, ETHUSD, FTTUSD, CROUSD, SANDUSD, MANAUSD, AVAXUSD, TRXUSD)

#### **BITCOIN (BTCUSD) Daily**



Darren Chu, CFA Founder Tradable Patterns



Join the world's largest asset manager and 2 of the world's 5 largest (and 5 of the 10 largest) hedge funds by AUM as daily readers of Tradable Patterns' technical analysis. As seen on Bloomberg, Refinitiv, Factset, Interactive Brokers, readers include global top 10 investment banks. If you represent an institutional investor or potential distribution partner, write to info@tradablepatterns.com to request Bloomberg, Refinitiv and Factset readership reports.



Crypto Weekly Outlook offers technical Analysis for 10 coins from the top 50 in market cap that are most interesting for the coming week from a TA standpoint.

Sample with Fundamental analysis on ETHUSD, BTCUSD and on the industry from Nov 28, 2021 right before a deepening in the crypto market correction.



## CRYPTO WEEKLY OUTLOOK

ETHEREUM + INDUSTRY FUNDAMENTALS + BITCOIN + RIPPLE

### **ETHEREUM (ETHUSD)**

Nov 28, 2021

Ethereum (ETHUSD) is deepening in its correction, and appears poised to slide further this week. Significantly, ETHUSD is at high risk of exceeding the September pullback in magnitude, following in Bitcoin (BTCUSD)'s footsteps. The current 2 week downturn is testing the psychologically key 4k whole figure level, and appears to be gravitating towards an uptrend support line (on the weekly chart) connecting the July and September lows. Odds are elevated for a test of the 50% Fib retrace of the July to October rally sometime in December. ETHUSD's correlation to BTCUSD (on a weekly chart) is at 0.95, near the upper end of its 5 year range. Congratulations to readers alerted August 1st of the completion of the major June-July bottom, and to those who heeded the warning May 16th of the major top forming. The weekly RSI, Stochastics and MACD are tiring, weighing on the attempting to bottom daily RSI and Stochastics. I am likely going to remain flat this week but would consider going long in the 3000-3300 range, targeting a 3000-4000 range for December.

Weekly (Liquid)



Darren Chu, CFA Founder Tradable Patterns



Join the world's largest asset manager and 2 of the world's 5 largest (and 5 of the 10 largest) hedge funds by AUM as daily readers of Tradable Patterns' technical analysis. As seen on Bloomberg, Refinitiv, Factset, Interactive Brokers, readers include global top 10 investment banks. If you represent an institutional investor or potential distribution partner, write to info@tradablepatterns.com to request Bloomberg, Refinitiv and Factset readership reports.





Darren Chu, CFA Founder Tradable Patterns



# COFFEE DAILY

Jan 2, 2022

#### ROBUSTA COFFEE (RC)

Robusta Coffee (RC) edged lower Friday, closing 2021 just below the fresh year high. Significantly, with the new year beginning, odds are high after last year's strong bull market for RC to at least see a healthy correction. RC is bumping up against upchannel resistance (on the weekly chart), with some hesitation late last week as seen by the 2 consecutive daily Dojis. Any test of the psychologically key 2500 whole figure level will likely have to wait until at least February. The weekly and daily RSI, Stochastics and MACD are rallying or consolidating recent gains. I am looking at entering long in the green zone of the daily chart (in the ~2270-2330 range), targeting the red zone (of the daily chart in the ~2400-2450 range) for Friday. The amber/yellow zone (in the ~2190-2240 range) is where I might place a stop if I was a swing trader (although in my personal account with which I seldom hold overnight I sometimes set my stops tighter).

Join the world's largest asset manager and 2 of the world's 5 largest (and 5 of the 10 largest) hedge funds by AUM as daily readers of Tradable Patterns' technical analysis. As seen on Bloomberg, Refinitiv, Factset, Interactive Brokers, readers include global top 10 investment banks. If you represent an institutional investor or potential distribution partner, write to info@tradablepatterns.com to request Bloomberg, Refinitiv and Factset



Get your coffee today? You can now enjoy your brew with Coffee Daily - Tradable Patterns' Arabica and Robusta Coffee Futures technical analysis newsletter, published Monday to Friday before the London open. Write to info@tradablepatterns.com for pricing details and sample reports.

For less experienced traders, tutorials and workshops are offered online and throughout Southeast Asia.

Tradable Patterns content does not constitute an advisory and does not make recommendations, but can supplement your own analysis. Please do your own due diligence ahead of any trades.